

A quarterly report issued by the Debt Management Unit of the Ministry of Economy and Finance

January 2019

<u>Highlights</u>

- Overview of financing strategies during 2018, and projected borrowing needs and funding sources for 2019.
- Uruguay issued a new dollar-denominated global bond with maturity 2031, becoming the first Latin-American sovereign issuer to tap international debt markets in 2019.
- New issuance calendar of Treasury Notes in the domestic market announced for 2019H1.
- Moody's published its regular macroeconomic update of Uruguay's Baa2 (stable) credit rating; R&I and DBRS both affirmed their ratings (BBB and BBB-low, respectively), with stable outlook

Debt management outcomes during 2018 and funding strategies for 2019

We provide an overview of Central Government's total financing needs covered and sources used during 2018, and assess projected borrowing needs and funding plans for 2019 (see <u>Table 4</u> in the Central Government's Debt and Financing Statistics appendix for further details).

Overview of 2018

Central Government's financing needs last year totaled **USD4.13 billion**. Almost 80% was raised in debt markets in both local and foreign currency (in almost equal proportions), by tapping the short, intermediate and longer-end of the sovereign yield curve. The remainder was mostly funded through multilateral loans (10% of the total) and the use of government reserves (4%).

Slightly more than half of the overall funding (**USD2.18 billion**) was employed to cancel debt and loan obligations coming due in 2018, or to refinance near-term maturities through liability management operations in both domestic and external markets. As a result, total **net** market debt and loan disbursements during 2018 was approximately **USD1.59 billion**.

i) Operations in Domestic and International Debt Markets

In April 2018, Uruguay issued a new 2055 dollar denominated global bond, after a two-year hiatus from the dollar market. Of the **USD1.75 billion** issued, USD1.5bn were new cash and the remainder was used to repurchase shorter global USD bonds. This transaction represented the longest-dated bond issued by the Republic, setting a new benchmark in the long-end of the dollar yield curve.

In the domestic market, the government issued local currency Treasury Notes for a total amount equivalent to **USD1.61 billion**, denominated in both CPI-indexed (UI) units and in the recently created wage-indexed unit

(UP).¹ Of the total amount issued, 57% was placed through regular calendar auctions, while the remainder through a joint issuance and liability management operation coordinated with the Central Bank, carried out in November 2018. Through the latter, the Republic was able to roll over in advance close to 50% of the Treasury Notes coming due in 2019 (around USD496 million).

Liability management operations in both domestic and international markets were used not only to actively extend the debt maturity profile, but also to boost the size of the outstanding securities, enhancing the benchmark status and prospective secondary liquidity of on-the-run references or recently issued bonds.

The weighted average cost of financing of the outstanding stock of obligations continued to improve, albeit slightly. In particular, the real interest rate for local currency CPI-linked obligations (which includes Treasury Notes and Global bonds) reached **3.83%** as of December 2018, the lowest since 2005 (see <u>Table 3</u> below).

ii) Multilateral loan financing

During May and July 2018, the government converted outstanding loans with the World Bank from US Dollars to Uruguayan Pesos through an innovative strategy consisting of lining up a 10-year bond in nominal pesos issued by the World Bank with a 14-year loan conversion for the Republic. This transaction allowed the government to convert around USD30 million of a floating-rate dollar-denominated loan with the World Bank (paying 6M Libor + 46 bps), into fixed-rate Uruguayan Pesos paying an average fixed-rate of 9.5% (below the sovereign yield curve at that time).

In December 2018, the Central Government disbursed two dollar-denominated loans from the IADB (known as Policy-Based Loans with Deferred Drawdown Option, or *PBL-DDO*) for a total amount of **USD250 million**. The average maturity of the loans is 8 years, and pays Libor 3M+99bps annually (**3.78%** per year as per current values). Using the currency conversion clauses embedded in the contractual agreement with the IADB, these loans were converted into Japanese yens, paying a fixed all-in interest rate of **0.72%** per year. At the same time, the Government signed a new PBL-DDO with the IADB for a total amount of USD250 million, maintaining the same financial buffer of multilateral credit lines. The DMU will continue to look for favorable market opportunities to diversify currency risk in its debt portfolio, by converting dollar-denominated debt into local currency or other foreign currencies.

Year 2019

For 2019, estimated total funding needs of the Central Government are around **USD2.95 billion**. This figure excludes the positive impact on the primary balance from the transfer of assets from pension funds and the state-owned insurance company into the public sector pension scheme, following a law passed last year introducing changes to the Uruguayan social security regime.²

In terms of funding plans, the Government will seek to continue to balance the currency composition of debt in terms of local and foreign currency, while keeping with its long-standing conservative pre-financing policy.

¹ In July 2018, the government started supplying the market with financial instrument in local currency with returns tied to nominal wage changes. Its intended purpose is to allow insurance companies in the retirement annuity business, as well as other market participants, to better manage the currency and maturity risks in their balance sheet. These securities can also provide portfolio diversification opportunities for other institutional investors. In addition, this state-contingent market instrument provides the government with a better hedge against output and other macroeconomic shocks that can affect tax revenues, given the procyclicality of real wages.

² In December 2017, Congress enacted legislation (the so-called "Cincuentones Law") allowing certain workers and retirees aged fifty or above, to shift from the social security individual capitalization scheme into the public sector social security "pay-as-you-go" regime (administered by the state-owned Banco de Prevision Social or BPS). According to the Cincuentones Law, the accumulated savings of workers and retirees who choose to fully switch to the defined-benefit sector social security scheme are transferred to the BPS, where they will be held in a trust fund (the "Social Security Trust" or SST). As of end-December, 2018, total funds transferred into the SST (the bulk of which in the form of government securities), represented approximately 1.3% of GDP. In accordance with the 2014 IMF Government Finance Statistics Manual, all transfers into the SST are reflected as revenues in the central government's fiscal accounts, thus improving the headline fiscal balance. This inflow of funds, which are transparently communicated by authorities in the relevant sections of the published fiscal accounts, do not significantly alter sovereign financing needs. Indeed, these additional revenues will be ring-fenced in the SST fund until 2024, after which they will be used by the BPS to pay for the additional pensions over a 20-year period (see the joint <u>Communication</u> released by the Central Bank of Uruguay and Ministry of Economy and Finance).

As of end-January 2019, close to 50% of the targeted amount of borrowing needs has been already covered with a global USD bond issuance of **USD1.25 billion** (see more details below), plus domestic auctions carried out during the first month of 2019 (**USD113 million**). A substantial portion of the remaining financing needs are expected be to met through domestic issuances, both through regular calendar auctions and in the context of potential public-sector asset-liability management operations. The government's liquidity buffers (in the form of cash balances and multilateral credit lines) provide additional funding flexibility. As of end-December 2018, liquid assets of the Central Government stood at **USD2.13 billion**, while credit lines amounted to **USD2.43 billion**.

<u>Uruguay issued a new dollar-denominated global bond and concurrently executed an intraday liability-</u> management operation, setting a new benchmark with maturity 2031

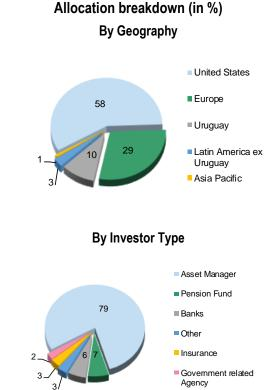
On January 23rd, 2019, Uruguay opened up the international bond market for Latin American sovereign borrowers, by issuing a new USD global bond maturing in 2031 (with an average life of 11 years). The primary objective of the transaction was to raise a significant portion of 2019's funding needs. Alongside the new issue, Uruguay announced a tender offer targeting global USD bonds of shorter maturity (2022, 2024, and 2027). The liability management transaction allowed the government to proactively manage its debt maturity profile, while enhancing the size and prospective liquidity of the new benchmark bond.

The transaction was announced with initial price thoughts of **T+ "very low 200bps**". On the back of strong book momentum, the guidance was compressed to T+185 +/-5bps. As a result of the high demand to increase/roll-over positions in Uruguay (with total order-book peaking at USD6.2 billion), the Republic issued a **USD1.25 billon** bond with a final spread of **T+175bps**, 5bps below the tight end of the guidance. The bond priced at 99.225 to yield **4.465%**, with an estimated new issue premium of approximately **5bps** over the outstanding 2027-dollar bond.³

Of the total amount issued, USD850 million was new cash and the remainder was used to finance preferred tenders. The Republic accepted all tendered bonds maturing in 2024 and pro-rated tendered bonds maturing in 2027.

The order-book generated traction from a broad array of over 240 accounts, with the presence of the largest real money accounts dedicated to High Grade and Emerging Markets credit. In hindsight, the Republic was able to capitalize on being the first mover among Latin American issuers at the beginning of the year, attracting pent-up investor demand.

New domestic market issuance calendar for 2019H1



On December 20th, 2018, the Central Government announced its issuance calendar in the domestic market for the period January-June 2019. Consistent with the financing strategy presented in the most recent Annual Budget Review, the new calendar continues to provide transparency and predictability to the market, promoting efficient price discovery. In this regard, the government intends to continue consolidating benchmark bonds by re-opening CPI-linked (UI) Treasury Notes and Nominal Wage-linked Treasury Notes (UP) for a total equivalent of approximately USD380 million.⁴

³ The new issue premium was estimated off the secondary market price of the outstanding 2027 global dollar bond immediately before the transaction (G-spread of **150bps**, using bid price of 101.75). It then considered a cost of curve extension to 2029 of **15bps** (equal to 3bps for the risk-free rate plus approximately 12bps for Uruguay's credit extension), and finally, a concession of **5bps** for an amortizer bond (maturing in 2031 with an average life of 11 years).

⁴ Government is legally authorized to issue up to an additional 100% of the original tendered amount on each auction (CPI-linked and nominal wage-linked securities).

The schedule is as follows⁵:

Auction Date	Instrument	Currency	ISIN	Maturity	lssuance type	aucti (in mi	ount oned Illions)	Amount issued (in millions)		
Duit					.,,,,,,,,,,,,,,,,,,,,,,,,,,,,,,,,,,,,,,	Original Currency	USD equiv.	Original Currency	USD equiv.	
01-15-2019	Series 24	UI	UYNA00024UI4	12-29-2021	Reopening	325	40	650	80	
01-22-2019	Series 1	UP	UYNA00001UP7	07-25-2025(*)	Reopening	650	20.6	655	21	
01-29-2019	Series 25	UI	UYNA00025UI1	07-24-2030	Reopening	100	12.3	97.3	12	
02-12-2019	Series 13	UI	UYNA00013UI7	05-25-2025(*)	Reopening	225				
02-26-2019	Series 2	UP	UYNA00002UP15	08-29-2033(*)	Reopening	750				
03-12-2019	Series 24	UI	UYNA00024UI4	12-29-2021	Reopening	325				
03-19-2019	Series 1	UP	UYNA00001UP7	07-25-2025	Reopening	650				
03-26-2019	Series 25	UI	UYNA00025UI1	07-24-2030	Reopening	100				
04-09-2019	Series 13	UI	UYNA00013UI7	05-25-2025	Reopening	225				
04-23-2019	Series 2	UP	UYNA00002UP15	08-29-2033	Reopening	750				
05-14-2019	Series 24	UI	UYNA00024UI4	12-29-2021	Reopening	325				
05-21-2019	Series 1	UP	UYNA00001UP7	07-25-2025	Reopening	650				
05-28-2019	Series 25	UI	UYNA00025UI1	07-24-2030	Reopening	100				
06-11-2019	Series 13	UI	UYNA00013UI7	05-25-2025	Reopening	225				
06-25-2019	Series 2	UP	UYNA00002UP15	08-29-2033	Reopening	750				

(*) Amortizable over the last three years

Treasury Notes can be settled in Uruguayan Pesos or US Dollars. For more information, please access the Press Release <u>here</u> or visit the DMU's website. Details on the auctions are announced one week prior to the auction date.

Holders of Treasury Notes amortizing in 2019 will have the option to receive payment of interest and principal at maturity, in either Pesos or US Dollars

The Government has granted the option to receive the final payment of interest and principal of Treasury Notes coming due during 2019 in either Pesos or US Dollars. Bondholders who have a preference to receive their final payment in US Dollars shall proceed as indicated in the <u>Communication</u> released by the Central Bank of Uruguay (which acts as financial agent of the Republic).

<u>Moody's released its regular update on Uruguay, with Baa2 rating and stable outlook; R&I and DBRS affirmed their ratings on Uruguay at BBB and BBB(low), respectively, both of them with stable outlook</u>

On January 16th, Moody's released its annual credit analysis (Credit Opinion) that assess Uruguay's credit profile in terms of economic strength, institutional strength, fiscal strength and susceptibility to event risk. According to Moody's, Uruguay's Baa2 rating with stable outlook reflects a strong commitment to stabilize debt metrics allowed by a strong institutional framework. In the credit rating's view, the country's creditworthiness is also supported by a moderate central government debt burden and a favorable debt maturity profile, achieved through strong liability management practices. Moody's expects that government measures to reduce the fiscal deficit alongside improving credit conditions will contribute to the stabilization of the debt metrics, not without facing challenges due to the rigidity of public expenditure structure. Access Moody's Credit Opinion here.

⁵ As of January 31st, 2019, the amounts outstanding for the CPI-linked Treasury Notes being auctioned are: 5.159.460.000 UI (around USD638 mn) for Series 13, 6.591.450.000 UI (around USD815 mn) for Series 24 and 1.462.470.000 UI (around USD181 mn) for Series 25. The outstanding of nominal wage-linked Series 1 is 9.303.270.000 UP (around USD296 mn) and for Series 2 is 6.345.660.000 UP (around USD202 mn).

On January 25th, R&I affirmed Uruguay's foreign currency issuer rating on BBB. According to R&I, although Uruguay's growth is slower than before, the expected current account deficit is not to be considered as a destabilizing factor, and a prudent debt management policy has contributed to stable economic and fiscal management. According to the rating agency, a challenge Uruguay will need to face is the inflation pressure due to currency depreciation. Access the R&I Press Release <u>here</u>.

On January 29th, DBRS confirmed Uruguay's long-term foreign and local currency issuer ratings at BBB (low), with stable trend. According to DBRS, the rating confirmation balances Uruguay's solid political and economic fundamentals with ongoing fiscal challenges. DBRS stated that Uruguay's ratings are underpinned by its high-quality public institutions, low levels of corruption as well as macroeconomic policy predictability, all of which foster favorable conditions for economic growth. Furthermore, exchange rate flexibility and large foreign exchange buffers bolster the economy's defenses against potential shocks. According to DBRS, the key challenge that Uruguay faces is the fiscal deficit, which warrants the ongoing efforts to control spending growth in order to reduce public debt ratios. Access to DBRS's Press Release here.

Meeting of the Public Debt Coordination Committee

The Public Debt Coordination (PDCC) held its quarterly meeting on December 26th, 2018. The PDCC assessed the joint issuance and liability management transaction in the domestic market, and the Government's financing strategy for 2019. The Committee also discussed recent changes in the legal and regulatory framework that will facilitate state-owned enterprises' use of financial derivative instruments to hedge balance sheet risks. Access the latest Press Release here.

CENTRAL GOVERNMENT'S DEBT AND FINANCING STATISTICS

Central Government's statistics presented below are compiled by the Debt Management Unit (DMU) of the Ministry of Economy and Finance, with the purpose of monitoring debt portfolio indicators and supporting design of debt management strategies. Debt figures include all loans and public securities contracted/issued by the Central Government in domestic and foreign currency, in both local and international markets, with private, multilateral, and public-sector entities.⁶ Total assets include deposits of the National Treasury at the Central Bank and *Banco de la República* accounts.⁷

Table 1. Central Government Debt and Asset Position (in USD million, end-period)

	2005	2006	2007	2008	2009	2010	2011	2012	2013	2014	2015	2016	2017(*)	2018Q3(*)	2018Q4(*)
Gross Debt	12,121	12,046	13,767	13,839	16,376	16,375	19,199	21,191	21,520	22,346	23,581	26,098	28,664	28,281	29,383
Total Assets	858	335	985	580	1,891	1,046	2,886	2,935	2,285	2,635	3,446	3,481	3,324	3,164	3,097
Liquid Assets	858	335	985	580	1,509	663	2,477	2,395	1,802	2,104	3,001	2,515	2,230	2,164	2,132
Net Debt	11,263	11,711	12,782	13,260	14,485	15,329	16,313	18,256	19,235	19,711	20,135	22,618	25,341	25,117	26,285
Multilateral Credit Lines	0	0	0	400	120	120	1,130	1,390	1,940	1,940	2,167	2,418	2,418	2,425	2,425
(*) Preliminary															

Figure 1. Central Government Debt Indicators (in % of GDP)

Gross Debt

Notes: Debt to GDP ratios are reported through 2018Q3, as official GDP figures for 2018Q4 will be released by the Central Bank in March 2019. Figures reported cover the period through December 2018, and thus do not reflect the results of the global bond issuance in January 2019.

⁶ Total debt figures include Central Government securities held by the public Social Security Trust Fund (see <u>footnote</u> 2 for a detailed explanation).

⁷ The Central Bank of Uruguay compiles debt statistics for the <u>consolidated Public Sector</u>. This broader institutional coverage includes debt of the Central Government, the Central Bank, Public Enterprises, Local Governments and other public sector entities. As noted in Annex II of the <u>2015 IMF Article IV</u> <u>Report</u>, Uruguay is a particular case among emerging market economies as it is one of the very few countries to report official debt statistics for the whole public sector, including Central Bank's liabilities.

The DMU of the Ministry of Economy and Finance contributes to the <u>Standardized Public Debt Database of the Inter-American Development Bank LAC Debt</u> <u>Group</u>. The information in the database, provided by the public debt offices of LAC countries, is intended to compile up-to-date standardized statistics with homogeneous definitions of public debt to conduct cross-country comparisons.

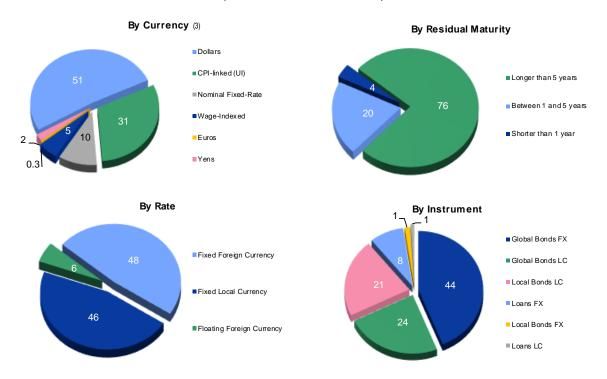
Source: Debt Management Unit

Table 2. Structure of Central Government Debt

			(in	% of tot	al, end-	period)								
	2005	2006	2007	2008	2009	2010	2011	2012	2013	2014	2015	2016	2017(*)	2018(*
By Currency														
Foreign Curreny (FX)	88	85	74	72	69	66	51	45	46	48	55	55	49	54
Dollars	68	77	65	64	63	59	44	40	42	45	52	52	48	51
Other	21	8	9	8	7	7	6	5	4	3	3	3	2	2
Local Currency (LC)	12	15	26	28	31	34	50	55	54	52	45	45	51	46
Nominal Fixed-Rate	0	0	0	0	0	0	7	9	8	5	6	5	13	10
CPI-Indexed (UI)	12	15	26	28	31	34	43	46	47	42	35	36	34	31
Wage-Indexed	0	0	0	0	0	0	0	0	0	5	4	4	4	5
By Residual Maturity														
Short-Term (less than one year)	16	5	3	2	4	6	3	3	3	4	3	5	5	4
Medium and Long Term	84	95	97	98	96	94	97	97	97	96	97	95	95	96
By Rate														
Fixed (1)	78	82	83	81	91	88	94	95	95	94	94	94	94	94
Floating	22	18	17	19	9	12	6	5	5	6	6	6	6	6
By Instrument														
Bonds	60	82	83	81	79	81	85	87	90	91	91	91	91	91
Loans	40	18	17	19	21	19	15	13	10	9	9	9	9	9
By Residency of Holders (2)														
Resident	43	36	34	38	44	43	48	46	39	37	38	47	49	46
Non-Resident	57	64	66	62	56	57	52	54	61	63	62	53	51	54
By Jurisdiction Issued														
Domestic Market	22	23	21	16	16	18	25	30	29	29	26	26	24	23
International Market	78	77	79	84	84	82	75	70	71	71	74	74	76	77

(*) Preliminary.
 (1) Includes local currency securities issued at fixed real rate.
 (2) Information reflects latest data available (2018Q3).

Figure 2. Breakdown of Central Government Debt (As of end-December 2018, in %)



(3) Foreign currency composition is defined on a contractual basis and does not reflect adjustments for FX cross-currency swap operations.

Note: Figures reported cover the period through December 2018, and thus do not reflect the results of the global bond issuance in January 2019. Source: Debt Management Unit

Table 3. Central Government Debt Indicators

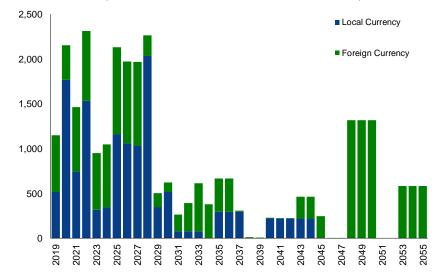
(in %, except where noted; end-period)														
2005	2006	2007	2008	2009	2010	2011	2012	2013	2014	2015				
							447							

2016 2017(*) 2018(*)

Roll-Over and Liquidity Risk														
Average Time to Maturity (in years)	7.9	12.1	13.6	13.0	12.7	12.3	12.3	11.7	10.8	14.4	14.4	13.8	13.0	13.8
Share of debt due in one year	16.0	4.8	2.9	2.3	3.6	5.5	2.6	2.8	3.3	4.1	2.6	5.1	5.5	3.9
Liquid Assets /Amortization due in one year	0.3	0.4	0.7	1.6	1.4	0.7	4.0	3.7	2.7	1.9	4.8	1.9	1.4	1.9
Interest Rate Risk														
Duration (in years)		8.9	10.5	9.9	10.3	10.4	10.2	9.8	8.8	11.3	10.6	10.3	10.4	12.3
Share of debt that refixes in one year		21.9	18.1	20.0	10.6	15.1	6.6	6.6	8.3	10.9	8.1	11.2	10.7	9.2
Average Interest Rate (1)														
Dollars	7.8	7.0	7.1	7.0	6.5	6.5	6.5	6.1	5.6	5.3	5.1	5.1	5.2	5.2
Euros	6.9	6.9	6.9	6.9	6.9	6.9	6.9	5.8	5.9	5.9	5.9	5.3	5.3	5.3
Yens	2.5	2.5	2.3	2.3	2.3	2.3	1.9	1.9	1.9	1.9	1.9	1.9	1.6	1.3
Nominal Pesos							10.6	9.7	9.4	9.6	12.8	13.5	10.9	10.6
CPI-Indexed (UI)	5.4	5.3	4.4	4.3	4.3	4.3	4.2	4.0	4.0	3.9	4.0	4.1	4.1	3.8
Wage-Indexed										2.3	2.3	2.3	2.3	2.2

(*) Preliminary. (1) Weighted average.

Figure 3. Central Government Redemption Profile, by Currency (All values as of end-December 2018, in USD million)



Note: Figures reported cover the period through December 2018, and thus do not reflect the results of the global bond issuance in January 2019 Source: Debt Management Unit

Table 4. Central Government Financing Needs and Funding Sources (in USD million)

(/	
	2018(*)	2019(*)
Financing Needs	4,128	2,947
Interests Payments	1,661	1,626
Amortizations (a)	2,177	1,536
Primary Deficit (excl. transfers to Soc. Security Trust Fund) (b)	290	-215
Funding Sources	4,128	2,947
Multilaterals Disbursements	414	350
Bond Issuance	3,351	2,950
Net Others	170	168
Use of Assets (c)	193	-521

^(*) Preliminary

(a) Includes repurchases and early bond redemptions for USD 736 million in 2018 and for USD 386 million in 2019. (b) For 2019, estimates according to latest Annual Budget Review (June 2018). Negative value indicates a primary surplus of the Central Government. See <u>footnote 2</u> for details on the public Social Security Trust Fund.
(c) Positive value indicates a reduction in Central Government reserves.

Table 5. Sovereign Bonds Issued in International Markets

In FOREIGN CURRENCY

US Dollars										
Security	Issue Date	Maturity Date	Coupon (%)	Duration (years)	Avg. Life (years)	Amount Issued (USD mm) 1/	Outstanding Amount (USD mm) 1/	Amortizer 2/	Next Coupon Date	Bloomberg Identifier
URUGUAY '22	11-18-2005	11-18-2022	8.000	2.5	2.8	1,805	551	Yes	05-18-2019	EF173885 Cor
URUGUAY '24	08-14-2013	08-14-2024	4.500	4.1	4.5	2,000	1,134	Yes	02-14-2019	EJ783737 Cor
URUGUAY '25	09-28-2009	09-28-2025	6.875	4.7	5.6	500	175	Yes	03-28-2019	EH983569 Cor
URUGUAY '27	07-15-1997	07-15-2027	7.875	6.6	8.4	510	22	No	07-15-2019	TT334611 Corp
URUGUAY '27	10-27-2015	10-27-2027	4.375	6.6	7.7	2,100	1,873	Yes	04-27-2019	QJ2218924 Cor
URUGUAY '31	01-23-2019	01-23-2031	4.375	8.8	11.0	1,250	1,250	Yes	07-23-2019	AW7271116 Cor
URUGUAY '33	05-29-2003	01-15-2033	7.875	9.5	13.9	1,056	841	No	07-15-2019	EC939210 Cor
URUGUAY '36	03-21-2006	03-21-2036	7.625	10.3	16.1	1,421	1,057	Yes	03-21-2019	EF330974 Cor
URUGUAY '45	11-20-2012	11-20-2045	4.125	15.6	25.8	854	731	Yes	05-20-2019	EJ442676 Cor
URUGUAY '50	06-18-2014	06-18-2050	5.100	15.9	30.4	3,947	3,947	Yes	06-18-2019	EK3264687 Cor
URUGUAY '55	04-20-2018	04-20-2055	4.975	16.7	35.2	1,750	1,750	Yes	04-20-2019	AS2148789 Cor
Euros										
URUGUAY '19	05-29-2003	06-28-2019	7.000	0.4	0.4	135	66	No	06-28-2019	EC9391540 Cor
Yens										
URUGUAY '21	06-03-2011	06-03-2021	1.640	2.3	2.3	367	367	No	06-03-2019	El6818500 Cor

In LOCAL CURRENCY

Nominal Fixed-R	ate (UYU)									
Security	Issue Date	Maturity Date	Coupon (%)	Duration (years)	Avg. Life (years)	Amount Issued (USD mm) 1/	Outstanding Amount (USD mm) 1/	Amortizer 2/	Next Coupon Date	Bloomberg Identifier
URUGUAY '22	06-20-2017	06-20-2022	9.875	2.9	3.4	1,086	1,086	No	06-20-2019	AN9574152 Corp
URUGUAY '28	09-15-2017	03-15-2028	8.500	6.1	9.1	973	973	No	03-15-2019	AP0760557 Corp
Linked to CPI (U	I)									
URUGUAY '27	04-03-2007	04-05-2027	4.250	6.2	7.1	915	915	Yes	04-05-2019	EG3199437 Corp
URUGUAY '28	12-15-2011	12-15-2028	4.375	7.4	8.7	2,128	2,128	Yes	06-15-2019	El8993764 Corp
URUGUAY '30	07-10-2008	07-10-2030	4.000	8.6	10.3	999	999	Yes	07-10-2019	EH4525315 Corp
URUGUAY '37	06-26-2007	06-26-2037	3.700	13.0	17.2	876	876	Yes	06-26-2019	EG5893227 Corp

Dollar-equivalent as of January 31st, 2019.
 Amortizer bonds have principal repaid in the last three years to maturity, in annual and equal installments.

Source: Debt Management Unit and Bloomberg

DEBT MANAGEMENT UNIT

Herman Kamil, Director Gabriela Billeci Victoria Buscio Inés Cal Jessica Gerpe Antonio Juambeltz Gonzalo Muñiz Rodrigo Saráchaga Fernando Scelza

CONTACT INFORMATION

+598 2 1712 ext. 2957
 Email: <u>debtinfo@mef.gub.uy</u>
 Web site: <u>deuda.mef.gub.uy</u>